# Vehicle base for the DODGE RAM 1500 (1994-2001) DODGE RAM 2500/3500 (1994-2002)

## **SPECIFICATIONS**

#### **Placement**

Across Transmission hump

# **Drilling Required**

No - uses existing seat bolts

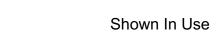
**Seat Configuration**Bucket/Bench

Pole or Pedestal
Purchased Separately

Construction/Finish Steel/Black Powdercoat Weight 5.5 lbs.

#### **Dimensions**

A = 26.31", B = 10", C = 4.5" Hole Center = 23.75" and 24.25"



# **Features**

Installs in minutes with no drilling required

## Misc.

Rugged steel construction

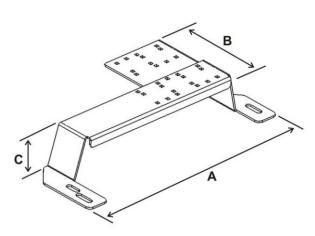
Lifetime warranty

Drilling may be required for vehicles with a bench seat

### **RAM Mounting Systems**

8410 Dallas Ave S Seattle, WA 98108 Phone: (206) 763-8361 Fax: (206) 763-9615 www.rammount.com

support@rammount.com



RAM-VB-127



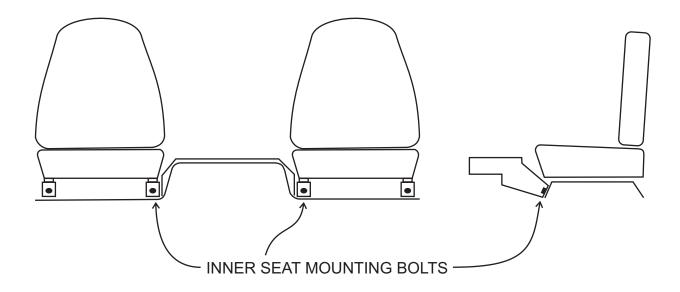
RMR-INS-VB-127

# Vehicle base for the DODGE RAM 1500 (1994-2001) DODGE RAM 2500/3500 (1994-2002)

## **INSTALLATION INSTRUCTIONS**

Before installation, attach extension plate to the bottom of the base with the provided hardware.

- 1. Place both front seats in their most rear position.
- 2. Remove the drivers side front right and the passenger side front left seat mounting bolts (inner seat bolts).
- 3. Slightly lift both the passenger and driver seats and slide the No-Drill ™ base between the floor of the vehicle and the bottom of the seat.
- 4. Align the holes and reinstall all of the seat bolts that have been removed.



## **RAM Mounting Systems**

8410 Dallas Ave S Seattle, WA 98108 Phone: (206) 763-8361 Fax: (206) 763-9615 www.rammount.com support@rammount.com



RMR-INS-VB-127