GENERAL PURPOSE CAMERA HOUSINGS, **BRACKETS**



WBJA

WALL MOUNT BRACKET

Made of aluminium

Fully adjustable swivel head Load rating: 25kg (55lb)

Length: 285mm (11.2in)



WBMA

WALL MOUNT BRACKET

Made of aluminium

Fully adjustable swivel head

Load rating: 25kg (55lb)

Length: 204mm (8in)



WBMA

WBJA

WB0VA2

WALL MOUNT BRACKET

Made of aluminium

Fully adjustable swivel head

Internal cable management

Load rating: 25kg (55lb)

Length: 204mm (8in)

The sealing rings OWBIP2 or OWBIP3 ensure an IP66 protection to the housing



WB0VA2

WB0V3A2

WALL BRACKET WITH SUPPORT PLATE AND WEATHERPROOF JUNCTION BOX

Made of aluminium

Internal cable management directly to the box

Load rating: 25kg (55lb)

Length: 204mm (8in)

The sealing rings OWBIP2 or OWBIP3 ensure an IP66 protection to the housing



WB0V3A2

WBLA

WALL BRACKET FOR HGV

Solid, anticorodal aluminium construction

Load rating: 70kg (154lb)

Length: 457.5mm (18,7in)



WBLA



WCM3A

CEILING MOUNT

Made of steel

Fully adjustable swivel head Load rating: 15kg (33.5lb)

Length: 300mm (11.8in)



WCM3A

WCM4A2

CEILING MOUNT

Made of aluminium tube

Internal cable management

Load rating: 15kg (33.5lb)

Length: 412mm (16.2in)



WCM4A2

WCM5A

CEILING MOUNT

Made of aluminium

Load rating: 15kg (33.5lb)

Length: 412mm (16.2in)

500mm (19in) linear extension available with WCMPA

Unit weight: 1.4kg (3lb)



WCM5A

WCMPA

LINEAR EXTENSION FOR WCM4A2 AND WCM5A

It allows a 500mm (19in) extension



WCMPA

WFWCA

PARAPET BRACKET

Made of aluminium

Fully adjustable swivel head

Load rating: 15kg (33.5lb)

Length: 185mm (7.3in)



WFWCA



DBHWGC

POLE MOUNT ADAPTOR

Made of steel

For pole diameters: 210÷225mm (8.3÷8.8in)

To be combined with the reinforcing support plate WCPA

Load rating: 25kg (55lb) (static load)



DBHWGC

WCWA

CORNER MOUNT ADAPTOR

Made of steel

Load rating: 30kg (66lb)



WCWA

WSFPA

POLE MOUNT ADAPTOR

Made of aluminium

Load rating: 30kg (66lb)

For pole diameters: 65÷110mm (2.6÷4.3in)



WSFPA

WCPA

WCPA

REINFORCING SUPPORT PLATE FOR POOR CONSISTENCY WALLS

Made of aluminium

 $\label{lem:continuous} A vailable with a supporting box with internal cable channel$

Load rating: 50kg (110lb)



NXWTU

WALL ADAPTOR MODULE

Made of AISI 316L electropolished stainless steel

Load rating: 20kg (44lb) (static load)

Dimensions: 168x234mm (6.6x9.2in)

Suitable for: NXWBS1, WBOVA2, WBJA, WBMA



NXWTU

TECHNICAL DATA

WBJA

MECHANICAL

Made of aluminium

Fully adjustable swivel head

Load rating: 25kg (55lb)

Length: 285mm (11.2in)

Unit weight: 0.6kg (1.3lb)

PART NUMBER

WBJA Wall mount bracket

D/	•	v	A	•	•
P	ıL	N	A	u	E

Model Number	Weight	Dimensions (WxHxL)	Master carton
WBJA	0.7kg (1,5lb)	7.5x12x31cm (3x5x12in)	20

WBMA

MECHANICAL

Made of aluminium

Fully adjustable swivel head

Load rating: 25kg (55lb)

Length: 204mm (8in)

Unit weight: 0.5kg (1.1lb)

PART NUMBER

WBMA Wall bracket with ball joint

PACKAGE

Model Number	Weight	Dimensions (WxHxL)	Master carton
WBMA	0.6kg (1.3lb)	7.5x12x23cm (3x4.7x9in)	25

WBOVA2

MECHANICAL

Made of aluminium

Fully adjustable swivel head

Internal cable management

Load rating: 25kg (55lb)

Length: 204mm (8in)

The sealing rings $\ensuremath{\mathsf{OWBIP2}}$ or $\ensuremath{\mathsf{OWBIP3}}$ ensure an IP66 protection to the housing

Unit weight: 0.6kg (1.3lb)

PART NUMBER

WBOVA2 Wall bracket with internal cable channel

P/		

Model Number	Weight	Dimensions (WxHxL)	Master carton
WB0VA2	0.7kg (1,5lb)	8.5x13x22cm (3.3x5x9in)	25

WBOV3A2

MECHANICAL

Made of aluminium

Internal cable management directly to the box

Load rating: 25kg (55lb)

Length. 204mm (8in)

The sealing rings OWBIP2 or OWBIP3 ensure an IP66 protection to the housing

Unit weight: 2.4kg (5.3lb)

PART NUMBER

WBOV3A2

Wall bracket with internal cable channel, counterplate and support box, not compatible with OHEBVF1, OHEBVF2 and OHEBVF3

DACKAGE

PACKAGE				
Model Number	Weight	Dimensions (WxHxL)	Master carton	
WB0V3A2	2.5kg (5.5lb)	11x19x53cm (4.3x7.5x21in)	-	

WBLA

MECHANICAL

Solid, anticorodal aluminium construction

Load rating: 70kg (154lb) Length: 457.5mm (18,7in)

Unit weight: 6.6kg (14.5lb)

PART NUMBER

WBLA

Bracket and ball joint in solid anticorodal aluminium construction,

RAL9002

PACKAGE

INCHAGE			
Model Number	Weight	Dimensions (WxHxL)	Master carton
WBLA	7kg (15.4lb)	27x18x49cm (10.5x7x19in)	-

WCM3A

MECHANICAL

Made of steel

Fully adjustable swivel head

Load rating: 15kg (33.5lb) Length: 300mm (11.8in)

Unit weight: 1.8kg (4lb)

PART NUMBER

WCM3A Ceiling bracket with ball joint

PACKAGE

Model Number	Weight	Dimensions (WxHxL)	Master carton
WCM3A	2.1kg (4.6lb)	13x32.5x27cm (5x13x11in)	12

WCM4A2

MECHANICAL

Made of aluminium

Internal cable management

Load rating: 15kg (33.5lb) Length: 412mm (16.2in)

500mm (19in) linear extension available with WCMPA

Unit weight: 1.3kg (2.8lb)

PART NUMBER

WCM4A2 Ceiling bracket with internal cable channel

PACKAGE

Model Number	Weight	Dimensions (WxHxL)	Master carton	
WCM4A2	1.7kg (3.7lb)	10.5x37x37cm (4x14x14in)	6	

WCM5A

MECHANICAL

Made of aluminium

Load rating: 15kg (33.5lb) Length: 412mm (16.2in)

500mm (19in) linear extension available with WCMPA

Unit weight: 1.4kg (3lb)

PART NUMBER

WCM5A Ceiling bracket with ball joint

P	٨	r	ı	7	٨	c	C
г	H	L	L	V	ш	u	E

Model Number	Weight	Dimensions (WxHxL)	Master carton	
WCM5A	1.7kg (3.7lb)	10.5x37x37cm (4x14x14in)	6	

WCMPA

MECHANICAL

It allows a 500mm (19in) extension Unit weight: 0.5kg (1.1lb)

PART NUMBER

WCMPA Linear extension for WCM4A2 and WCM5A

PACKAGE

Model Number	Weight	Dimensions (WxHxL)	Master carton	
WCMPA	0.6kg (1.3lb)	6x6x58.5cm (2x2x23in)	-	

WFWCA

MECHANICAL

Made of aluminium
Fully adjustable swivel head
Load rating: 15kg (33.5lb)
Length: 185mm (7.3in)
Available extension through WFWBTA

Unit weight: 0.5kg (1.1lb)

PART NUMBER

WFWCA Column bracket with joint

PACKAGE

PACKAGE			
Model Number	Weight	Dimensions (WxHxL)	Master carton
WFWCA	1kg (2.2lb)	14.5x15x27cm (6x6x11in)	15

DBHWGC

MECHANICAL

Made of steel

For pole diameters: 210÷225mm (8.3÷8.8in)

Load rating: 25kg (55lb) (static load)

To be combined with the reinforcing support plate WCPA

Unit weight: 1.2kg (2.6lb)

PART NUMBER

DBHWGC

Pole adapter Ø 210mm, max 225mm (8.2in, max 8.9in). To be combined with the reinforcing support plate WCPA.

n	Λ	•	v	Λ	•	Ю
	м	L	K	м	u	г

Model Number	Weight	Dimensions (WxHxL)	Master carton
DBHWGC	1.5kg (3.3lb)	24x15x22cm (9x6x9in)	10

WCWA

MECHANICAL

Made of steel

Load rating: 30kg (66lb)

PART NUMBER

WCWA

Corner mount adaptor

n	А	-	1/	A	-	п
ν	Δ		ĸ	Δ	G	и

Model Number	Weight	Dimensions (WxHxL)	Master carton
WCWA	1.1kg (2.2lb)	14.5x15x27cm (6x6x11in)	15

WSFPA

MECHANICAL

Made of aluminium

Allows the internal cable management

Load rating: 30kg (66lb)

For pole diameters: 65÷110mm (2.6÷4.3in)

Unit weight: 0.9kg (2lb)

PART NUMBER

Pole mount adaptor WSFPA

PA		

IACKAGE				
Model Number	Weight	Dimensions (WxHxL)	Master carton	
WSFPA	1kg (2.2lb)	10x16x23cm (4x6x9in)	15	

WCPA

MECHANICAL

Made of aluminium

Available with a supporting box with internal cable channel (WBOV3A2)

Load rating: 50kg (110lb)

Unit weight: 0.6kg (1.3lb)

PART NUMBER

WCPA Reinforcing support plate for poor consistency walls

PACKAGE

IACKAGE			
Model Number	Weight	Dimensions (WxHxL)	Master carton
WCPA	0.7kg (1,5lb)	10x16x23cm (4x6x9in)	30

MECHANICAL

Suitable for NXWBS1, WBOVA2, WBJA, WBMA brackets

Made of AISI 316L electropolished stainless steel

Load rating: 20kg (44lb) (static load)

Screws tightening torque: 20Nm

Dimensions: 168x234mm (6.6x9.2in)

Unit weight: 2.6kg (5.7lb)

PART NUMBER

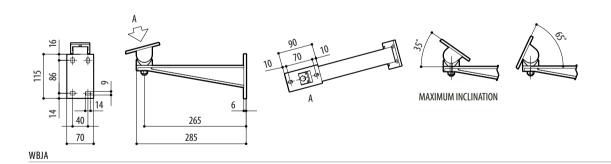
NXWTU Wall adaptor module in stainless steel AISI 316L

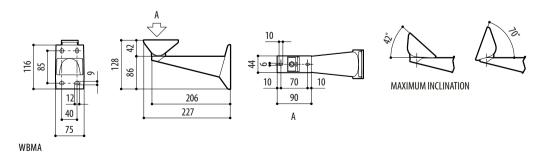
PACKAGE			
Model Number	Weight	Dimensions (WxHxL)	Master carton
NXWTU	2.8kg (6.2lb)	24x15x21cm (9.4x6x8.2in)	10

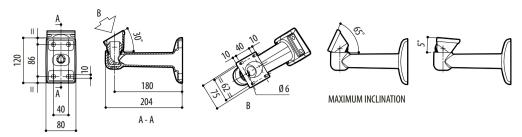
GENERAL P	URPOSE CA	MERA HOUSI	NGS, COMPAT	IBILITY HOUSI	NGS/BRACKET	rs									
	Wall					Ceiling	Ceiling			Ceiling Column Pole mount adaptor			adaptor	Corner mount adaptor	Support plate adaptor
Bracket	WBLA	WBJA	WBMA	WB0VA2	WB0V3A2	WCM3A	WCM4A2	WCM5A	WFWCA	DBHWGC	WSFPA	WCWA	WCPA		
HOV	-	1	-	1	1	1	1	1	1	1	1	1	1		
HOV Hi-PoE IPM	-	1	-	1	1	1	1	1	1	1	1	1	1		
HTV	-	1	-	1	1	1	1	1	1	1	1	1	1		
PUNTO	_	1	-	1	1	1	1	1	1	1	1	1	1		
PUNTO Hi-PoE	-	1	-	1	1	1	1	1	1	1	1	1	1		
VERSO COMPACT	-	1	1	1	1	1	1	1	1	1	1	1	1		
VERSO	-	1	-	1	1	1	1	1	1	1	1	1	1		
VERSO Hi-PoE IPM	-	1	-	1	1	1	1	1	1	1	1	1	1		
VERSO POLAR	_	1	_	1	1	1	1	1	1	1	1	1	1		
HEG	-	1	-	_	_	-	_	1	1	1	1	1	1		
HTG	-	1	_	_	_	_	_	1	1	1	1	1	1		
HEK	-	_	1	1	1	1	1	1	1	1	1	1	1		
HEB	-	1	1	1	1	1	1	1	1	1	1	1	1		
HGV	1	_	_	_	_	_	_	_	_	_	_	_	_		

TECHNICAL DRAWINGS

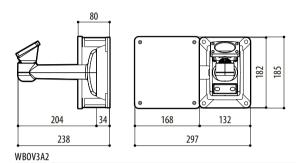
The indicated measurements are expressed in millimetres.

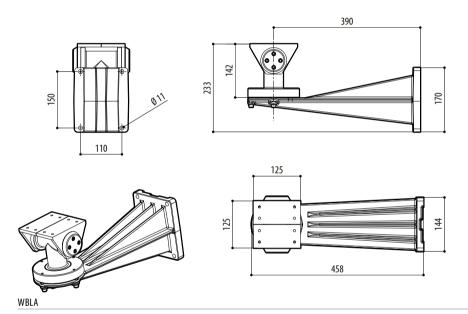


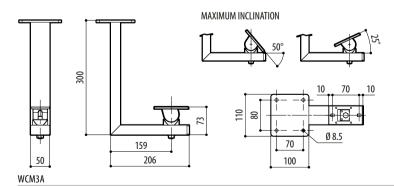


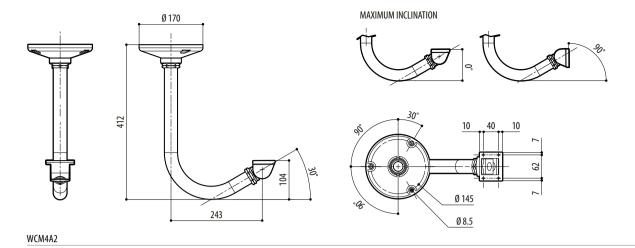


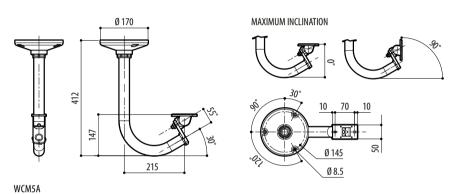
WB0VA2

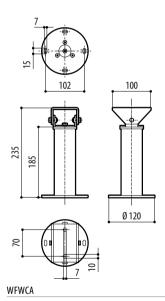


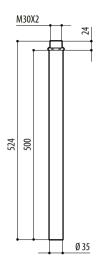






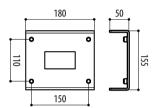








WCMPA



DBHWGC

